


Tiger Bifacial *445-465 Watt*

Tiling Ribbon (TR) Technology

Positive power tolerance of 0~+3%

ISO9001:2015, ISO14001:2015, ISO45001:2018 certified factory

IEC61215, IEC61730 certified product









KEY FEATURES



TR technology + Half Cell

TR technology with Half cell aims to eliminate the cell gap to increase module efficiency (bi-facial up to 20.43%)



9BB instead of 5BB

9BB technology decreases the distance between bus bars and finger grid line which is benefit to power increase.



Higher lifetime Power Yield

2.5% first year degradation, 0.55% linear degradation



Best Warranty

12 year product warranty, 30 year linear power warranty



Avoid debris, cracks and broken gate risk effectively

9BB technology using circular ribbon that could avoid debris, cracks and broken gate risk effectively

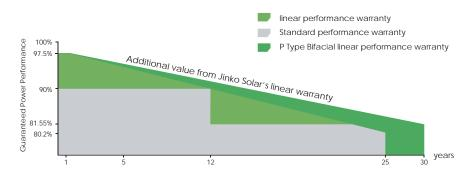


Severe Weather Resilience

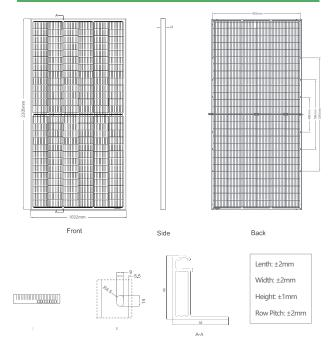
Certified to withstand: wind load (2400 Pascal) and snow load (5400 Pascal).

LINEAR PERFORMANCE WARRANTY

12 Year Product Warranty • 30 Year Linear Power Warranty 0.55% Annual Degradation Over 30 years



Engineering Drawings

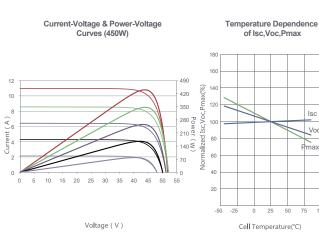


Packaging Configuration

(Two pallets = One stack)

27pcs/pallets, 54pcs/stack, 540pcs/ 40'HQ Container

Electrical Performance & Temperature Dependence



Isc

Voc

nax

50 75 100

Mechanical Characteristics						
Cell Type	P type Mono-crystalline					
No.of cells	156 (2×78)					
Dimensions	2205×1032×40mm (86.81×40.63×1.57 inch)					
Weight	26.5 kg (58.42 lbs)					
Front Glass	3.2mm,Anti-Reflection Coating, High Transmission, Low Iron, Tempered Glass					
Frame	Anodized Aluminium Alloy					
Junction Box	IP67 Rated					
Output Cables	TUV 1×4.0mm ² (+): 250mm , (-): 150 mm or Customized Length					

SPECIFICATIONS

Module Type	JKM445N	1-7RL3-TV	JKM450N	KM450M-7RL3-TV JKM		JKM455M-7RL3-TV		JKM460M-7RL3-TV		JKM465M-7RL3-TV	
	STC	NOCT	STC	NOCT	STC	NOCT	STC	NOCT	STC	NOCT	
Maximum Power (Pmax)	445Wp	331Wp	450Wp	335Wp	455Wp	339Wp	460Wp	342Wp	465Wp	346Wp	
Maximum Power Voltage (Vmp)	43.13V	39.51V	43.19V	39.62V	43.25V	39.73V	43.32V	39.84V	43.38V	39.95V	
Maximum Power Current (Imp)	10.32A	8.38A	10.42A	8.45A	10.52A	8.52A	10.62A	8.59A	10.72A	8.66A	
Open-circuit Voltage (Voc)	51.60V	48.70V	51.70V	48.80V	51.80V	48.89V	51.90V	48.99V	52.00V	49.08V	
Short-circuit Current (Isc)	11.08A	8.95A	11.17A	9.02A	11.26A	9.09A	11.35A	9.17A	11.44A	9.24A	
Module Efficiency STC (%)	19	9.56%	19.	78%	20.0	00%	20).21%	20	.43%	
Operating Temperature(°C)					-40°C~-	+85°C					
Maximum system voltage	system voltage				1500VDC (IEC)						
Maximum series fuse rating 20A											
Power tolerance 0~+3%											
Temperature coefficients of Pmax -0.35%/°C											
Temperature coefficients of Voc -0.28%/°C											
Temperature coefficients of Isc 0.048%/°C											
Nominal operating cell temperature (NOCT)				45±2°C							
Refer. Bifacial Factor					70±	5%					

BIFACIAL OUTPUT-REARSIDE POWER GAIN

5%	Maximum Power (Pmax) Module Efficiency STC (%)	467Wp 20.53%	473Wp 20.76%	478Wp 20.99%	483Wp 21.23%	488Wp 21.46%	
15%	Maximum Power (Pmax) Module Efficiency STC (%)	512Wp 22.49%	518Wp 22.74%	523Wp 22.99%	529Wp 23.25%	535Wp 23.50%	
25%	Maximum Power (Pmax) Module Efficiency STC (%)	556Wp 24.44%	563Wp 24.72%	569Wp 24.99%	575Wp 25.27%	581Wp 25.54%	

* STC: 🌞 Irradiance 1000W/m² 🛛 🖉 Cell Temperature 25°C 👘 🧼 AM=1.5

NOCT: 🎬 Irradiance 800W/m² 📗 Ambient Temperature 20°C



AM=1.5

Wind Speed 1m/s

9

* Power measurement tolerance: ± 3%

The company reserves the final right for explanation on any of the information presented hereby. TR JKM445-465M-7RL3-TV-A1-EN